Blossom Chain 2025 Brandon Quilters Mystery Quilt

Clue #3

	Background		Color A	Colo	rВ	Color C	
Fabric		Size				Small	Large
Background		2 1/2" x WOF				1	4


Cut 4 1/2" strips WOF from the Background. Cut the strip into 2 1/2" x 4 1/2" rectangles. The small quilt needs 16 and the large quilt needs 60.


To allow for the seams to nest later, repress the seam on the remaining 2-patches from Clue #1 towards the Background.

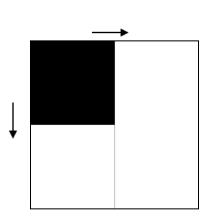
Arrange the 2-patches and rectangle so the Color A is in the top left corner.

Flip the rectangle over to the left and stitch with a 1/4" seam. The Color A square will feed through the machine first on the

bottom.







To allow for the unit to next later, press the seam towards the Background. The 3-patches should measure 4 1/2" x 4 1/2".

Make 16 3-patches for small quilt and 60 for the large quilt.